

Elite Access II®

Updating Summary Prospectus

October 21, 2024

Jackson® is the marketing name for Jackson Financial Inc. and Jackson National Life Insurance Company® (Home Office: Lansing, Michigan). Jackson National Life Distributors LLC.

Issued by Jackson National Life Insurance Company 1 Corporate Way, Lansing, MI 48951

Not FDIC/NCUA insured • May lose value • Not bank/CU guaranteed Not a deposit • Not insured by any federal agency

3

Go paperless

Address:

Policy Number ___

Phone Number

Call 1-866-349-4564, log in to Jackson.com, or mail this postage paid card.

If you have any questions regarding electronic delivery, please scan the QR code.



If you have any questions regarding electronic delivery, p	please scan the QR code.					
I consent to receive by electronic delivery:						
 ☐ ALL DOCUMENTS ☐ Statements and transaction confirmations 	☐ Annual and semi-annual reports (variable products only)					
☐ Other contract-related correspondence ☐ Prospectuses and prospectus supplements (variable life and variable and registered index-linked annuities only)						
This consent will continue until revoked and will cover delivery to you in the form of an email or by notice to you of a document's availability on the Jackson National Life Insurance Company (also referred to as Jackson®) website. For jointly owned contracts, all joint owners are consenting to electronic delivery and use of the single email address below. Please contact the Jackson Customer Care Center or go to Jackson.com to update your email address, revoke your consent to electronic delivery, or request paper copies. Certain types of correspondence may continue to be delivered by the United States Postal Service for compliance reasons. Registration on Jackson's website (Jackson.com) is required for electronic delivery of contract-related correspondence. JMV6110G 02/24						
Please write legibly.						
Signature: Date:	Signature: Date:					
Email address: I/We will notify Jackson of any change to this email address.						

The computer hardware and software requirements that are necessary to receive, process, and retain electronic communications that are subject to this consent are as follows:

To view and download material electronically, you must have a computer with internet access, an active email account, and Adobe Acrobat Reader. If you don't already have Adobe Acrobat Reader, you can download it free from adobe.com. There is no charge for electronic delivery of electronic communications, although you may incur the costs of internet access and of such computer and related hardware and software as may be necessary for you to receive, process, and retain electronic communications from Jackson. Please make certain you have given Jackson a current email address. Also let Jackson know if that email address changes. We may need to notify you of a document's availability through email. You may request paper copies, whether or not you consent or revoke your consent to electronic delivery, at any time, and for no charge. Even if you have given us consent, we are not required to make electronic delivery and we have the right to deliver any communications in paper form.

______ State: _____

_____ ZIP: ____

Owner's State of Residence





NO POSTAGE NECESSARY IF MAILED IN THE UNITED STATES

BUSINESS REPLY MAIL

FIRST-CLASS MAIL PERMIT NO. 600 LANSING MI

POSTAGE WILL BE PAID BY ADDRESSEE

Fold Here

UPDATING SUMMARY PROSPECTUS

October 21, 2024

ELITE ACCESS II[®] FLEXIBLE PREMIUM VARIABLE AND FIXED DEFERRED ANNUITY

Issued by Jackson National Life Insurance Company® through Jackson National Separate Account – I

This Updating Summary Prospectus summarizes certain key features of your Elite Access II® Flexible Premium Variable and Fixed Deferred Annuity contract ("Contract"). This Updating Summary Prospectus also provides a summary of Contract features that have changed.


The prospectus for the Contract contains more information about the Contract, including its features, benefits, and risks. You can find the current prospectus and other information about the Contract online at www.jackson.com/product-literature-1.html. To request a free paper or email copy of this information, please call 1-800-644-4565 or send an email request to customercare@jackson.com.

Additional information about certain investment products, including variable annuities, has been prepared by the Securities and Exchange Commission's staff and is available at www.Investor.gov.

The Securities and Exchange Commission has not approved or disapproved this Contract or passed upon the adequacy of this Summary Prospectus. Any representation to the contrary is a criminal offense.

TABLE OF CONTENTS

DEFINITIONS	1
UPDATED INFORMATION ABOUT YOUR CONTRACT	2
IMPORTANT INFORMATION YOU SHOULD CONSIDER ABOUT THE CONTRACT	3
APPENDIX A (FUNDS AVAILABLE UNDER THE CONTRACT)	A-1
BACK COVER PAGE	B-1



DEFINITIONS

<u>Completed Year</u> - the succeeding twelve months from the date on which we receive a Premium payment. Completed Years specify the years from the date of receipt of the Premium and does not refer to Contract Years.

Contract - the individual deferred variable and fixed annuity contract and any optional endorsements you may have selected.

<u>Contract Anniversary</u> – each one-year anniversary of the Contract's Issue Date.

<u>Contract Year</u> – the succeeding twelve months from a Contract's Issue Date and every anniversary. The first Contract Year (Contract Year 0-1) starts on the Contract's Issue Date and extends to, but does not include, the first Contract Anniversary. Subsequent Contract Years start on an anniversary date and extend to, but do not include, the next anniversary date.

For example, if the Issue Date is January 15, 2025, then the end of Contract Year 0-1 would be January 14, 2026, and January 15, 2026, which is the first Contract Anniversary, begins Contract Year 1-2.

<u>Fixed Account</u> – part of our General Account to which the Contract Value you allocate is guaranteed to earn a stated rate of return over the specified period. The Fixed Account consists of the Fixed Account Options.

<u>Fixed Account Option</u> – a Contract option within the Fixed Account for a specific period under which a stated rate of return will be credited.

Fund – a registered investment company in which an Investment Division of the Separate Account invests.

<u>General Account</u> – the General Account includes all our assets, including any Contract Value allocated to the Fixed Account, which is available to our creditors.

<u>Investment Division</u> – one of multiple variable options of the Separate Account to allocate your Contract's value, each of which exclusively invests in a different available Fund. The Investment Divisions are called variable because the return on investment is not guaranteed.

<u>Issue Date</u> – the date your Contract is issued.

<u>Jackson</u>, <u>JNL</u>, <u>we</u>, <u>our</u>, <u>or</u> <u>us</u> - Jackson National Life Insurance Company. (We do not capitalize "we," "our," or "us" in the prospectus.)

<u>Owner, you, or your</u> - the natural person or legal entity entitled to exercise all rights and privileges under the Contract. Any reference to the Owner includes any joint Owner.

<u>Premium(s)</u> - considerations paid into the Contract by or on behalf of the Owner.

<u>Separate Account</u> – Jackson National Separate Account - I. The Separate Account is divided into sub-accounts generally referred to as Investment Divisions.

UPDATED INFORMATION ABOUT YOUR CONTRACT

The information in this Updating Summary Prospectus is a summary of certain Contract features that have changed since the prospectus dated April 29, 2024. This may not reflect all of the changes that have occurred since you entered into your Contract.

Product Changes

Effective October 21, 2024, the following changes were made to the Contract:

- 1. The Principal Guard Guaranteed Minimum Accumulation Benefit ("Principal Guard GMAB") is now available for election.
- 2. The 3, 5 and 7-year Fixed Account Options are no longer available as targets for allocation of Contract Value or Premium(s). Contract Owners currently allocated to the 3, 5, and 7-year Fixed Account Options may remain allocated for the remainder of their current terms but will be reallocated to the 1-year Fixed Account Option at the end of their current terms unless they provide updated allocation instructions to the Company.
- 3. The Capital Protection Program is no longer available for election.
- 4. The maximum aggregate Premiums you may add to the Contract without prior approval has been reduced from \$2.5 million to \$1 million.
- 5. The breakpoint at which the Core Contract Charge is reduced from 1.00% to 0.85% has been changed. For Contracts issued on or after October 21, 2024, the Core Contract Charge will now be reduced if the Contract Value on the later of the Issue Date or the most recent Contract Quarterly Anniversary is equal to or greater than \$250,000. For Contracts issued before October 21, 2024, the charge is still reduced if the Contract Value on the Issue Date or the most recent Contract Quarterly Anniversary is equal to or greater than \$1,000,000. If the Contract Value subsequently drops below \$250,000 (\$1,000,000 for Contracts issued before October 21, 2024) on the most recent Contract Quarterly Anniversary, the charge will be reinstated to 1.00%.

Fund Changes

Effective October 21, 2024, the following changes were made to the Funds available under the Contract:

Fund Name Changes

- 1. JNL iShares Tactical Moderate Fund to JNL Moderate ETF Allocation Fund
- 2. JNL iShares Tactical Moderate Growth Fund to JNL Moderate Growth ETF Allocation Fund
- 3. JNL iShares Tactical Growth Fund to JNL Growth ETF Allocation Fund
- 4. JNL/Heitman U.S. Focused Real Estate Fund to JNL/Cohen & Steers U.S. Realty Fund
- 5. JNL/Lazard International Strategic Equity Fund to JNL/Lazard International Quality Growth Fund
- 6. JNL/PPM America Floating Rate Income Fund to JNL Multi-Manager Floating Rate Income Fund
- 7. JNL/T. Rowe Price Established Growth Fund to JNL/T. Rowe Price Growth Stock Fund
- 8. JNL/WMC Government Money Market Fund to JNL/Dreyfus Government Money Market Fund
- 9. JNL/Goldman Sachs Managed Conservative Fund to JNL/JPMorgan Managed Conservative Fund
- 10. JNL/Goldman Sachs Managed Moderate Fund to JNL/JPMorgan Managed Moderate Fund
- 11. JNL/Goldman Sachs Managed Moderate Growth Fund to JNL/JPMorgan Managed Moderate Growth Fund
- 12. JNL/Goldman Sachs Managed Growth Fund to JNL/JPMorgan Managed Growth Fund
- 13. JNL/Goldman Sachs Managed Aggressive Growth Fund to JNL/JPMorgan Managed Aggressive Growth Fund

New Funds

- 1. JNL/American Funds Moderate Allocation Fund
- 2. JNL Multi-Manager U.S. Select Equity Fund
- 3. JNL/JPMorgan Nasdaq® Hedged Equity Fund
- 4. JNL/Morningstar SMID Moat Focus Index Fund
- 5. JNL/PPM America Investment Grade Credit Fund
- 6. JNL/T. Rowe Price Capital Appreciation Equity Fund

Merged Funds

1. JNL/Baillie Gifford U.S. Equity Growth Fund merged into the JNL Multi-Manager U.S. Select Equity Fund

IMPORTANT INFORMATION YOU SHOULD CONSIDER ABOUT THE CONTRACT

	F	FEES AND I	EXPENSES		LOCATION IN PROSPECTUS		
Charges for Early Withdrawals	If you withdraw money from your Contract within 5 Complete Years following your last Premium payment, you will be assessed a withdrawal charge. The maximum withdrawal charge is 6.5% of the Remaining Premium withdrawn during the first Completed Year. For example, if you make an early withdrawal within the first Completed Year, you could pay a withdrawal charge of up to \$6,500 on a \$100,000 investment. The withdrawal charge then declines by 1% or 0.5% per year for each additional Completed Year, until the end of the fifth Completed Year, after which no charge is made. There is an optional Liquidity Option available that provides for no withdrawal charges.				Contract Charges- Transaction Expenses: Withdrawal Charge		
Transaction Charges	In addition to withdrawal char as when you transfer cash valu or if you request expedited del	ie between inve	estment options	more than 25 times a year,	Contract Charges- Transaction Expenses		
Ongoing Fees and Expenses (annual charges)	The table below describes the on the options you choose. Ple about the specific fees you will	ease refer to you	ır Contract Data	a Pages for information	Contract Charges- Add-On Benefit Expenses		
	ANNUAL FEE	MINI	MUM	MAXIMUM			
	1. Base Contract ¹	1.02%		1.02%	Contract Charges- Annual Contract Expenses: Core Contract Charge		
	2. Investment options (Fund fees and expenses) ²	0.52%		2.44%	Contract Charges- Fund Expenses		
	3. Optional benefits available for an additional charge (for a single optional benefit, if elected) ³	See current Rate Sheet		See current Rate Sheet Prospectus Supplement	Contract Charges- Add-On Benefit Expenses Rate Sheet Prospectus Supplement		
	maximum charges you would p recent Rate Sheet Prospectus Su	d net assets. Sheet Prospectus ay for a single opt applement(s), please	Supplements to de ional benefit, if electoristic www.jackson	escribe the current minimum and cted. To obtain a copy of the most n.com/product-literature-1.html.			
owning your Contract,	t is customizable, the choices yet the following table shows the layou do not take withdrawals from e costs.	lowest and high	est cost you cou	uld pay each year, based on o	current charges. This		
	LOWEST ANNUAL	COST:	HIGHES	T ANNUAL COST:	Rate Sheet		
	See Current Rate			irrent Rate Sheet	<u>Prospectus</u>		
	Prospectus Supple	ement	Prospectus Supplement		Supplement		
	Assumes: • Investment of \$100,000 • 5% annual appreciation • Least expensive combinates and expenses • No add-on benefits • No sales charges	• 5% annua • Most expe on benefit expenses		opreciation ive combination of Fund enses enefits		 Investment of \$100,000 5% annual appreciation Most expensive combination of addon benefits and Fund fees and 	
	No additional purchase payments, transfers or withdrawals No additional purchase payments, transfers or withdrawals						

	RISKS	Location in Prospectus
Risk of Loss	You can lose money by investing in this Contract.	Principal Risks
Not a Short-Term Investment	This Contract is not designed for short-term investing and is not appropriate for an investor who needs ready access to cash. Withdrawal charges apply for up to 5 years following your last Premium payment. They will reduce the value of your Contract if you withdraw money during that time. The benefits of tax deferral and living benefit protections also mean the Contract is more beneficial to investors with a long time horizon.	Principal Risks
Risks Associated with Investment Options	 An investment in this Contract is subject to the risk of poor investment performance and can vary depending on the performance of the investment options you choose. Each investment option (Investment Divisions and Fixed Account Options) has its own unique risks. Early withdrawals from a Fixed Account Option are subject to a Market Value Adjustment. You should review the investment options before making an investment decision. 	Principal Risks
Insurance Company Risks	Any obligations (including under the Fixed Account Options), guarantees, and benefits of the Contract are subject to the claims-paying ability of Jackson. More information about Jackson is available upon request by visiting our website at www.jackson.com or by calling 1-800-644-4565.	Principal Risks
	RESTRICTIONS	
Investments	 We reserve the right to charge \$25 for each transfer when you transfer money between Investment Divisions in excess of 25 times in a Contract Year. Jackson may remove or substitute Funds as investment options available under the Contract, and may limit or suspend availability of the Fixed Account Options. 	Principal Risks
Optional Benefits	 Not all add-on benefits are available through all broker-dealers and may vary by state or date of purchase. We may modify or discontinue an add-on benefit at any time. Withdrawals may reduce the value of certain benefits by an amount greater than the value withdrawn. Certain add-on benefits may come with investment restrictions or allocation requirements. 	Benefits Available Under the Contracts
	TAXES	
Tax Implications	 Consult with a tax professional to determine the tax implications of an investment in and purchase payments received under this Contract. If you purchase the Contract through a tax-qualified plan or individual retirement account (IRA), you do not get any additional tax deferral. Earnings on your Contract are taxed at ordinary income tax rates when you withdraw them, and you may have to pay a penalty if you take a withdrawal before age 59 ½. 	Taxes
	CONFLICTS OF INTEREST	
Investment Professional Compensation	Your financial professional or other investment professionals may receive compensation for selling this Contract to you in the form of commissions, revenue sharing, and other compensation programs. Accordingly, investment professionals may have a financial incentive to offer or recommend this Contract over another investment.	Distribution of Contracts
Exchanges	Some investment professionals may have a financial incentive to offer you a new contract in place of the one you own. You should only consider exchanging your Contract if you determine, after comparing the features, fees, and risks of both contracts, that it is in your best interest to purchase the new contract rather than continue to own your existing Contract.	Non-Qualified Contracts - 1035 Exchanges

APPENDIX A

FUNDS AVAILABLE UNDER THE CONTRACT

The following is a list of Funds (all Class A shares) available under the Contract, which is subject to change, as discussed in the prospectus. Certain broker-dealers selling the Contracts may limit the Investment Divisions that are available to their customers. You can find the prospectuses and other information about the Funds online at https://www.jackson.com/fund-literature.html. You can also request this information at no cost by calling 1-800-644-4565 or by sending an email request to ProspectusRequest@jackson.com.

The current expenses and performance information below reflects fees and expenses of the Funds, but does not reflect the other fees and expenses that your Contract may charge. Expenses would be higher and performance would be lower if these charges were included. Each Fund's past performance is not necessarily an indication of future performance.

	Fund and Manager* (and Sub-Adviser, if applicable) *The investment manager for each Fund is Jackson	Current	Average Annual Total Returns (as of 12/31/23)		
Fund Type	National Asset Management, LLC	Expenses	1 year	5 year	10 year
Allocation	JNL/American Funds Balanced Fund ¹ (Investment Adviser to the Master Fund: Capital Research and Management Company SM)	0.91% ²	13.85%	8.80%	5.88%
Fixed Income	JNL/American Funds Bond Fund of America Fund ¹ (Investment Adviser to the Master Fund: Capital Research and Management Company SM)	0.83%2	4.65%	N/A	N/A
Allocation	JNL/American Funds Capital Income Builder Fund ¹ (Investment Adviser to the Master Fund: Capital Research and Management Company SM)	$0.96\%^{2}$	8.55%	7.02%	N/A
Fixed Income	JNL/American Funds Capital World Bond Fund ¹ (Investment Adviser to the Master Fund: Capital Research and Management Company SM)	1.06%²	5.82%	-0.64%	0.07%
International/ Global Equity	JNL/American Funds Global Growth Fund ¹ (Investment Adviser to the Master Fund: Capital Research and Management Company SM)	1.06%²	22.13%	13.28%	9.26%
International/ Global Equity	JNL/American Funds Global Small Capitalization Fund ¹ (Investment Adviser to the Master Fund: Capital Research and Management Company SM)	1.24%²	15.77%	7.95%	5.45%
U.S. Equity	JNL/American Funds Growth Fund ¹ (Investment Adviser to the Master Fund: Capital Research and Management Company SM)	0.91%2	38.03%	18.29%	13.94%
U.S. Equity	JNL/American Funds Growth-Income Fund ¹ (Investment Adviser to the Master Fund: Capital Research and Management Company SM)	0.91%2	25.67%	12.93%	10.48%
International/ Global Equity	JNL/American Funds International Fund ¹ (Investment Adviser to the Master Fund: Capital Research and Management Company SM)	1.17% ²	15.33%	4.44%	3.01%
International/ Global Equity	JNL/American Funds New World Fund ¹ (Investment Adviser to the Master Fund: Capital Research and Management Company ^{SM)}	1.26%2	15.46%	8.18%	4.26%
U.S. Equity	JNL/American Funds® Washington Mutual Investors Fund¹ (Investment Adviser to the Master Fund: Capital Research and Management Company SM)	0.93%2	16.88%	12.20%	9.52%
Alternative	JNL Multi-Manager Alternative Fund (Boston Partners Global Investors, Inc.; DoubleLine Capital LP; First Pacific Advisors, LP; Kayne Anderson Rudnick Investment Management, LLC; Lazard Asset Management LLC; Loomis, Sayles & Company, L.P.; and Westchester Capital Management, LLC)	2.44%	11.24%	3.75%	N/A

	Fund and Manager* (and Sub-Adviser, if applicable)		Average Annual Total Returns (as of 12/31/23)		
Fund Type	*The investment manager for each Fund is Jackson National Asset Management, LLC	<u>Current</u> Expenses	1 year	5 year	10 year
Tunu Type	JNL Multi-Manager Emerging Markets Equity Fund	<u> L'apenses</u>	1 year	3 year	10 year
International/ Global Equity	(GQG Partners LLC, Kayne Anderson Rudnick Investment Management, LLC; T. Rowe Price Associates, Inc. (Sub- Sub-Adviser: T. Rowe Price Hong Kong Limited); and WCM Investment Management, LLC)	1.24%	10.11%	1.42%	0.35%
	JNL Multi-Manager Floating Rate Income Fund				
Fixed Income	(PPM America, Inc.; FIAM LLC)	0.94%	13.16%	4.00%	2.97%
International/ Global Equity	JNL Multi-Manager International Small Cap Fund (Baillie Gifford Overseas Limited; Causeway Capital Management LLC; and WCM Investment Management, LLC)	1.21%	22.47%	11.39%	N/A
	JNL Multi-Manager Mid Cap Fund				
U.S. Equity	(Champlain Investment Partners, LLC; Kayne Anderson Rudnick Investment Management, LLC; Nuance Investments, LLC; and Victory Capital Management Inc.)	1.09%	12.33%	11.45%	N/A
	JNL Multi-Manager Small Cap Growth Fund				
U.S. Equity	(BAMCO, Inc.; Driehaus Capital Management LLC; Granahan Investment Management, Inc.; Kayne Anderson Rudnick Investment Management, LLC; Segall Bryant & Hamill, LLC; Victory Capital Management Inc.; and WCM Investment Management, LLC)	0.98%	16.32%	10.43%	7.81%
	JNL Multi-Manager Small Cap Value Fund				
U.S. Equity	(Congress Asset Management Company, LLP; Cooke & Bieler, L.P.; Reinhart Partners, Inc.; River Road Asset Management, LLC; and WCM Investment Management, LLC)	1.11%	20.97%	11.61%	6.29%
	JNL Multi-Manager U.S. Select Equity Fund (GQG Partners, LLC; WCM Investment Management,				
U.S. Equity	LLC)	0.99%	22.82%	N/A	N/A
	JNL Moderate ETF Allocation Fund				
Allocation	(Mellon Investments Corporation)	0.77%	9.61%	4.96%	4.00%
	JNL Moderate Growth ETF Allocation Fund				
Allocation	(Mellon Investments Corporation)	0.78%	11.77%	6.93%	5.33%
	JNL Growth ETF Allocation Fund				
Allocation	(Mellon Investments Corporation)	0.80%	14.01%	8.68%	6.44%
l	JNL/American Funds Moderate Allocation Fund	0.0404	37/1	37/4	37/1
Allocation	INI /A For J. M. Josef Complete Allered	0.96%	N/A	N/A	N/A
	JNL/American Funds Moderate Growth Allocation Fund				
Allocation		1.00%	13.83%	7.59%	5.93%
	JNL/American Funds Growth Allocation Fund		1.2.7.		/ •
Allocation		1.01%	17.25%	9.75%	7.39%
International/	JNL/AB Sustainable Global Thematic Fund	-			
International/ Global Equity	(AllianceBernstein L.P.)	1.14%	15.76%	N/A	N/A
	JNL/AQR Large Cap Defensive Style Fund				
U.S. Equity	(AQR Capital Management, LLC)	0.86%	10.57%	N/A	N/A
International/	JNL/Baillie Gifford International Growth Fund				
Global Equity	(Baillie Gifford Overseas Limited)	0.99%	13.65%	6.29%	N/A
_	JNL/BlackRock Global Allocation Fund				
Allocation	(BlackRock Investment Management, LLC; Sub-Sub-Adviser BlackRock International Limited)	1.06%	13.95%	7.67%	4.74%

	Fund and Manager* (and Sub-Adviser, if applicable) *The investment manager for each Fund is Jackson		Average Annual Total Returns (as of 12/31/23)		
Fund Type	National Asset Management, LLC	Current Expenses	1 year	5 year	10 year
<u></u>	JNL/BlackRock Global Natural Resources Fund	====	- J	J J J J J J J J J J J J J J J J J J J	J
Alternative	(BlackRock International Limited)	0.97%	-1.61%	12.60%	1.86%
	JNL/BlackRock Large Cap Select Growth Fund				
U.S. Equity	(BlackRock Investment Management, LLC)	$0.84\%^2$	49.68%	15.45%	12.49%
International/	JNL/Causeway International Value Select Fund				
Global Equity	(Causeway Capital Management LLC)	0.97%	28.35%	10.28%	4.08%
	JNL/ClearBridge Large Cap Growth Fund				
U.S. Equity	(ClearBridge Investments, LLC)	0.94%	44.55%	15.23%	N/A
	JNL/Cohen & Steers U.S. Realty Fund				
Sector Equity	(Cohen & Steers Capital Management, Inc.)	1.04%	9.66%	7.10%	N/A
International/	JNL/DFA International Core Equity Fund				
Global Equity	(Dimensional Fund Advisors LP)	0.90%	15.59%	N/A	N/A
	JNL/DFA U.S. Core Equity Fund				
U.S. Equity	(Dimensional Fund Advisors LP)	0.80%	22.27%	14.47%	10.33%
	JNL/DFA U.S. Small Cap Fund				
U.S. Equity	(Dimensional Fund Advisors LP)	0.99%	16.72%	12.00%	7.51%
	JNL/DoubleLine® Core Fixed Income Fund				
Fixed Income	(DoubleLine Capital LP)	0.79%	6.03%	0.73%	1.56%
	JNL/DoubleLine® Emerging Markets Fixed Income Fund				
Fixed Income	(DoubleLine Capital LP)	1.08%	9.48%	1.46%	N/A
	JNL/DoubleLine® Shiller Enhanced CAPE® Fund				
U.S. Equity	(DoubleLine Capital LP)	1.02%	27.42%	13.16%	N/A
	JNL/DoubleLine® Total Return Fund				
Fixed Income	(DoubleLine Capital LP)	0.83%	5.09%	-0.26%	1.45%
	JNL/Dreyfus Government Money Market Fund				
Fixed Income	(Mellon Investments Corporation)	0.56%	4.39%	1.40%	0.82%
	JNL/Fidelity Institutional Asset Management® Total Bond Fund				
Fixed Income	(FIAM LLC)	0.79%	6.70%	1.66%	1.75%
	JNL/First Sentier Global Infrastructure Fund				
Alternative	(First Sentier Investors (Australia) IM Ltd)	1.13%	2.81%	6.38%	3.27%
	JNL/Franklin Templeton Income Fund				
Allocation	(Franklin Advisers, Inc.)	0.93%	8.19%	6.78%	4.77%
	JNL/Goldman Sachs 4 Fund				
U.S. Equity	(Goldman Sachs Asset Management, L.P)	0.70%	14.42%	12.53%	8.86%
International/	JNL/GQG Emerging Markets Equity Fund				
Global Equity	(GQG Partners LLC)	1.34%	28.95%	9.66%	N/A
International/	JNL/Harris Oakmark Global Equity Fund		l		
Global Equity	(Harris Associates L.P.)	1.11%	19.99%	11.03%	N/A
	JNL/Invesco Diversified Dividend Fund				
U.S. Equity	(Invesco Advisers, Inc.)	0.99%	8.54%	9.48%	N/A
International/	JNL/Invesco Global Growth Fund				
Global Equity	(Invesco Advisers, Inc.)	0.96%	34.59%	12.11%	8.28%
	JNL/Invesco Small Cap Growth Fund				
U.S. Equity	(Invesco Advisers, Inc.)	1.05%	12.12%	8.66%	7.36%

	Fund and Manager* (and Sub-Adviser, if applicable) *The investment manager for each Fund is Jackson	Comment	Average Annual Total Returns (as of 12/31/23)		
Fund Type	National Asset Management, LLC	<u>Current</u> Expenses	1 year	5 year	10 year
	JNL/JPMorgan Global Allocation Fund		v		v
Allocation	(J.P. Morgan Investment Management Inc.)	$1.06\%^2$	12.70%	5.50%	N/A
	JNL/JPMorgan Hedged Equity Fund				
Alternative	(J.P. Morgan Investment Management Inc.)	0.96%	15.70%	9.03%	N/A
	JNL/JPMorgan MidCap Growth Fund				
U.S. Equity	(J.P. Morgan Investment Management Inc.)	0.90%	23.21%	15.61%	11.32%
	JNL/JPMorgan Nasdaq® Hedged Equity Fund				
Alternative	(J.P. Morgan Investment Management Inc.)	0.99%	N/A	N/A	N/A
	JNL/JPMorgan U.S. Government & Quality Bond Fund				
Fixed Income	(J.P. Morgan Investment Management Inc.)	0.69%	4.16%	0.50%	1.26%
	JNL/JPMorgan U.S. Value Fund				
U.S. Equity	(J.P. Morgan Investment Management Inc.)	0.88%	9.00%	9.77%	6.37%
International/	JNL/Lazard International Quality Growth Fund				
Global Equity	(Lazard Asset Management LLC)	1.05%	16.51%	7.21%	4.77%
International/	JNL/Loomis Sayles Global Growth Fund				
Global Equity	(Loomis, Sayles & Company, L.P.)	1.01%	36.41%	13.38%	N/A
	JNL/Lord Abbett Short Duration Income Fund				
Fixed Income	(Lord, Abbett & Co. LLC)	0.80%	5.38%	N/A	N/A
	JNL/Mellon Dow SM Index Fund				
U.S. Equity	(Mellon Investments Corporation)	0.65%	15.43%	11.73%	10.42%
	JNL/Mellon Emerging Markets Index Fund ³				
International/ Global Equity	(Investment Sub-Adviser to the Master Fund: Mellon Investments Corporation)	$0.74\%^{2}$	9.26%	3.36%	2.03%
International/	JNL/Mellon World Index Fund				
Global Equity	(Mellon Investments Corporation)	0.65%	23.34%	12.50%	8.04%
	JNL/Mellon Nasdaq® 100 Index Fund				
U.S. Equity	(Mellon Investments Corporation)	0.64%	54.23%	21.90%	16.44%
	JNL/Mellon S&P 500 Index Fund				
U.S. Equity	(Mellon Investments Corporation)	0.52%	25.67%	15.11%	11.46%
	JNL/Mellon S&P 400 MidCap Index Fund ³				
U.S. Equity	(Investment Sub-Adviser to the Master Fund: Mellon Investments Corporation)	$0.56\%^{2}$	15.81%	12.02%	8.70%
	JNL/Mellon Small Cap Index Fund ³				
U.S. Equity	(Investment Sub-Adviser to the Master Fund: Mellon Investments Corporation)	$0.56\%^{2}$	15.57%	10.48%	7.83%
O.S. Equity	JNL/Mellon International Index Fund ³	0.5070	13.3770	10.4070	7.0570
International/	(Investment Sub-Adviser to the Master Fund: Mellon				
Global Equity	Investments Corporation)	$0.61\%^{2}$	17.21%	7.72%	3.87%
	JNL/Mellon Bond Index Fund ³				
Fixed Income	(Investment Sub-Adviser to the Master Fund: Mellon Investments Corporation)	0.58% ²	4.95%	0.51%	1.22%
	JNL/Mellon U.S. Stock Market Index Fund				
U.S. Equity	(Mellon Investments Corporation)	0.61%	25.76%	14.57%	N/A
	JNL/Mellon Communication Services Sector Fund				
Sector Equity	(Mellon Investments Corporation)	0.65%	53.58%	10.53%	7.98%
	JNL/Mellon Consumer Discretionary Sector Fund				
Sector Equity	(Mellon Investments Corporation)	0.64%	38.59%	15.21%	11.79%

	Fund and Manager* (and Sub-Adviser, if applicable) *The investment manager for each Fund is Jackson		Average Annual Total Returns (as of 12/31/23)			
Fund Type	National Asset Management, LLC	Current Expenses	1 year	5 year	10 year	
	JNL/Mellon Consumer Staples Sector Fund		v		J	
Sector Equity	(Mellon Investments Corporation)	0.65%	1.65%	9.76%	N/A	
	JNL/Mellon Energy Sector Fund					
Sector Equity	(Mellon Investments Corporation)	0.63%	-1.24%	12.16%	1.84%	
1 1	JNL/Mellon Financial Sector Fund					
Sector Equity	(Mellon Investments Corporation)	0.64%	15.41%	10.64%	8.98%	
	JNL/Mellon Healthcare Sector Fund					
Sector Equity	(Mellon Investments Corporation)	0.63%	1.60%	10.42%	10.48%	
	JNL/Mellon Industrials Sector Fund					
Sector Equity	(Mellon Investments Corporation)	0.66%	20.09%	14.37%	N/A	
	JNL/Mellon Information Technology Sector Fund					
Sector Equity	(Mellon Investments Corporation)	0.62%	58.19%	25.22%	19.51%	
	JNL/Mellon Materials Sector Fund					
Sector Equity	(Mellon Investments Corporation)	0.67%	14.23%	13.52%	N/A	
	JNL/Mellon Real Estate Sector Fund					
Sector Equity	(Mellon Investments Corporation)	0.67%	10.96%	6.63%	N/A	
	JNL/Mellon Utilities Sector Fund					
Sector Equity	(Mellon Investments Corporation)	0.65%	-7.71%	5.95%	7.99%	
	JNL/MFS Mid Cap Value Fund					
U.S. Equity	(Massachusetts Financial Services Company (d/b/a MFS Investment Management))	0.95%	12.30%	12.64%	7.79%	
	JNL/Morningstar PitchBook Listed Private Equity Index Fund					
Alternative	(Mellon Investments Corporation)	0.86%	41.34%	N/A	N/A	
	JNL/Morningstar SMID Moat Focus Index Fund					
U.S. Equity	(Mellon Investments Corporation)	0.76%	N/A	N/A	N/A	
	JNL/Morningstar U.S. Sustainability Index Fund					
U.S. Equity	(Mellon Investments Corporation)	0.71%	25.91%	15.70%	N/A	
	JNL/Morningstar Wide Moat Index Fund					
U.S. Equity	(Mellon Investments Corporation)	0.76%	31.48%	16.64%	N/A	
	JNL/Neuberger Berman Commodity Strategy Fund					
Alternative	(Neuberger Berman Investment Advisers LLC)	0.93%	-5.73%	9.94%	N/A	
	JNL/Neuberger Berman Gold Plus Strategy Fund					
Alternative	(Neuberger Berman Investment Advisers LLC)	1.23%	13.02%	N/A	N/A	
	JNL/Neuberger Berman Strategic Income Fund					
Fixed Income	(Neuberger Berman Investment Advisers LLC)	0.95%	9.78%	3.30%	2.99%	
	JNL/Newton Equity Income Fund					
U.S. Equity	(Newton Investment Management North America, LLC)	0.88%	10.37%	14.92%	10.49%	
	JNL/PIMCO Income Fund					
Fixed Income	(Pacific Investment Management Company LLC)	1.04%	8.51%	2.85%	N/A	
	JNL/PIMCO Investment Grade Credit Bond Fund					
Fixed Income	(Pacific Investment Management Company LLC)	0.84%	7.73%	2.27%	2.83%	
	JNL/PIMCO Real Return Fund		1.			
Fixed Income	(Pacific Investment Management Company LLC)	1.06%	3.96%	3.15%	2.17%	
	JNL/PPM America High Yield Bond Fund		1			
Fixed Income	(PPM America, Inc.)	0.76%	12.83%	4.88%	3.49%	

	Fund and Manager* (and Sub-Adviser, if applicable) *The investment manager for each Fund is Jackson		Average Annual Total Returns (as of 12/31/23)		
Fund Type	National Asset Management, LLC	<u>Current</u> Expenses	1 year	5 year	10 year
	JNL/PPM America Investment Grade Credit Fund		·	·	
Fixed Income	(PPM America, Inc.)	0.83%	N/A	N/A	N/A
	JNL/PPM America Total Return Fund				
Fixed Income	(PPM America, Inc.)	0.79%	6.67%	1.84%	2.26%
	JNL/RAFI® Fundamental U.S. Small Cap Fund				
U.S. Equity	(Mellon Investments Corporation)	0.67%	17.25%	10.13%	4.89%
	JNL/RAFI® Multi-Factor U.S. Equity Fund				
U.S. Equity	(Mellon Investments Corporation)	0.67%	12.06%	11.36%	8.15%
	JNL/T. Rowe Price Balanced Fund				
Allocation	(T. Rowe Price Associates, Inc.; Sub-Sub-Advisers: T. Rowe Price Investment Management, Inc.; T. Rowe Price Australia Limited; and T. Rowe Price International Ltd)	$0.97\%^{2}$	17.39%	8.47%	N/A
	JNL/T. Rowe Price Capital Appreciation Fund				
Allocation	(T. Rowe Price Associates, Inc.; Sub-Sub-Adviser: T. Rowe Price Investment Management, Inc.)	$0.98\%^{2}$	18.43%	12.37%	10.02%
	JNL/T. Rowe Price Capital Appreciation Equity Fund				
U.S. Equity	(T. Rowe Price Associates, Inc.; Sub-Sub-Adviser: T. Rowe Price Investment Management, Inc.)	1.00%²	N/A	N/A	N/A
	JNL/T. Rowe Price Growth Stock Fund	_			
U.S. Equity	(T. Rowe Price Associates, Inc.)	$0.83\%^{2}$	48.03%	13.25%	11.59%
	JNL/T. Rowe Price Mid-Cap Growth Fund				
U.S. Equity	(T. Rowe Price Associates, Inc.; Sub-Sub-Adviser: T. Rowe Price Investment Management, Inc.)	$0.99\%^{2}$	19.96%	11.39%	10.25%
	JNL/T. Rowe Price Short-Term Bond Fund	_			
Fixed Income	(T. Rowe Price Associates, Inc.)	$0.71\%^2$	4.88%	1.51%	1.20%
	JNL/T. Rowe Price U.S. High Yield Fund				
Fixed Income	(T. Rowe Price Associates, Inc.; Sub-Sub-Adviser: T. Rowe Price Investment Management, Inc.)	$0.93\%^{2}$	13.65%	2.96%	N/A
	JNL/T. Rowe Price Value Fund				
U.S. Equity	(T. Rowe Price Associates, Inc.)	$0.87\%^{2}$	11.91%	12.27%	8.96%
	JNL/Vanguard Moderate ETF Allocation Fund				
Allocation	(Mellon Investments Corporation)	0.70%	10.06%	5.02%	N/A
	JNL/Vanguard Moderate Growth ETF Allocation Fund				
Allocation	(Mellon Investments Corporation)	0.70%	12.26%	6.91%	N/A
	JNL/Vanguard Growth ETF Allocation Fund				
Allocation	(Mellon Investments Corporation)	0.69%	14.31%	8.76%	N/A
International/	JNL/WCM China Quality Growth Fund				
Global Equity	(WCM Investment Management, LLC)	1.36%	-17.96%	N/A	N/A
International/	JNL/WCM Focused International Equity Fund				
Global Equity	(WCM Investment Management, LLC)	1.13%	16.46%	11.70%	8.27%
	JNL/Westchester Capital Event Driven Fund			,	
Alternative	(Westchester Capital Management, LLC)	1.87%	6.46%	4.72%	N/A
	JNL/Western Asset Global Multi-Sector Bond Fund				
Fixed Income	(Western Asset Management Company, LLC; Sub-Sub-Advisers: Western Asset Management Company Limited and Western Asset Management Company Pte. Ltd.)	0.96%	8.60%	-1.58%	-0.47%
International/	JNL/William Blair International Leaders Fund				
Global Equity	(William Blair Investment Management, LLC)	0.97%	12.90%	5.54%	2.89%

	Fund and Manager* (and Sub-Adviser, if applicable) *The investment manager for each Fund is Jackson	Current	Average Annual Total Returns (as of 12/31/23)		
Fund Type	National Asset Management, LLC	Expenses	1 year	5 year	10 year
	JNL/WMC Balanced Fund				
Allocation	(Wellington Management Company LLP)	0.71%	13.08%	8.73%	7.13%
	JNL/WMC Equity Income Fund				
U.S. Equity	(Wellington Management Company LLP)	0.88%	6.63%	11.32%	N/A
	JNL/WMC Global Real Estate Fund				
Sector Equity	(Wellington Management Company LLP)	1.03%	9.46%	1.57%	2.67%
	JNL/WMC Value Fund				
U.S. Equity	(Wellington Management Company LLP)	0.78%	9.21%	11.30%	8.00%
	JNL/JPMorgan Managed Conservative Fund				
Allocation	(J.P. Morgan Investment Management Inc.)	1.07%	8.55%	3.04%	2.60%
	JNL/JPMorgan Managed Moderate Fund				
Allocation	(J.P. Morgan Investment Management Inc.)	1.07%	12.19%	5.23%	4.16%
	JNL/JPMorgan Managed Moderate Growth Fund				
Allocation	(J.P. Morgan Investment Management Inc.)	1.08%	16.00%	7.49%	5.65%
	JNL/JPMorgan Managed Growth Fund				
Allocation	(J.P. Morgan Investment Management Inc.)	1.10%	20.04%	9.86%	7.36%
	JNL/JPMorgan Managed Aggressive Growth Fund				
Allocation	(J.P. Morgan Investment Management Inc.)	1.12%	22.19%	11.00%	8.12%
	JNL Conservative Allocation Fund				
Allocation		1.16%	9.28%	3.54%	2.85%
	JNL Moderate Allocation Fund				
Allocation		1.16%	11.94%	5.69%	4.08%
	JNL Moderate Growth Allocation Fund				
Allocation		1.17%	13.73%	7.32%	5.38%
	JNL Growth Allocation Fund				
Allocation		1.17%	16.55%	8.88%	6.22%
	JNL Aggressive Growth Allocation Fund				
Allocation		1.18%	18.43%	9.96%	6.80%

¹ Capital Research and Management Company is the investment adviser of the master fund in which this feeder fund invests. Under the master-feeder fund structure, the feeder fund does not buy individual securities directly. Rather, the feeder fund invests all of its investment assets in a corresponding master fund, which invests directly in individual securities.


² The Fund's current expenses reflect temporary fee reductions.


Mellon Investments Corporation is the investment sub-adviser of the master fund in which this feeder fund invests. Under the master-feeder fund structure, the feeder fund does not buy individual securities directly. Rather, the feeder fund invests all of its investment assets in a corresponding master fund, which invests directly in individual securities.

BACK COVER PAGE

This Summary Prospectus incorporates by reference the Contract's prospectus and Statement of Additional Information ("SAI"), both dated October 21, 2024, as amended or supplemented. The SAI may be obtained, free of charge, in the same manner as the prospectus.

Separate Account EDGAR contract identifier #C000218277





Please note that recent changes to your delivery preferences may not be reflected with this mailing.

Please also note that if you own more than one variable contract with Jackson, your delivery preferences must be set up separately for each variable contract.

For legal mailings of this nature, it can take up to 60 days for your delivery preferences to take effect.

